## Plank Wood

Capture the beauty and warmth of natural wood.
Tate's plank wood finishes offer a long-lasting and versatile flooring guaranteed to enhance the look of your building. Choose from a wide variety of available species.





# Featured Species













For a full species list, please visit our website at <u>www.tateinc.com</u>.



# Attiro Freelay Wood


Attiro combines all of the beauty of engineered wood with all of the ease of an access flooring system.

Representing a radical departure from the alternative factory bonded systems, with a magnetized Attiro system you can create a traditional staggered plank style wooden floor without compromising access to the underfloor void.





# Featured Species



For a full species list, please visit our website at www.tateinc.com.




### Resilient

Resilient finishes are a durable and easily maintained option and are available in an almost unlimited selection of colors, patterns, and textures. With options ranging from Linoleum and Vinyl, Rubber, and HPL, you're sure to find the look you need for your project.






### Finishes



Tate works with numerous suppliers to provide a wide selection of resilient laminates. Learn more at <u>www.tateinc.com</u>.



### **Custom Panels**

Utilizing our cutting-edge engineering and manufacturing capabilities, we can help you customize your project even further – combining Tate's experience from more than 50 years as the access floor industry leader with your vision to create a unique look and feel for your next project.









Want to learn more about Tate finishes? Visit our website at <a href="https://www.tateinc.com">www.tateinc.com</a>.



## Design and Technical Assistance

#### The Resources You Need

Tatelnc.com is your one-stop resource center for access floor information and documentation. We strive to keep information up-to-date so you have access to the most recent resources available.

- Product Data Sheets
- Product Details
- Product Specifications
- Architectural Details
- Cost Models
- Design Guides
- BIM Models
- White Papers

Tate offers application engineering, as well as design and specification assistance, to help develop the solution you need for your project.

Our world-class manufacturing facilities, and extensive network of experienced dealers and vendors, means we have the resources to create the custom modular solution you need, and Tate's in-house engineering team has the experience and industry knowledge to help design solutions that meet the specific requirements of your project.

In addition, Tate's world class customer and technical service teams are there to help every step of the way from concept to completion. Whatever you need, Tate is your single source solution.

Engineered Product Support

• Application Engineering

• Specification Assistance

- Design-Assist
- Solution Building

- Budget Development
- Installation Support



